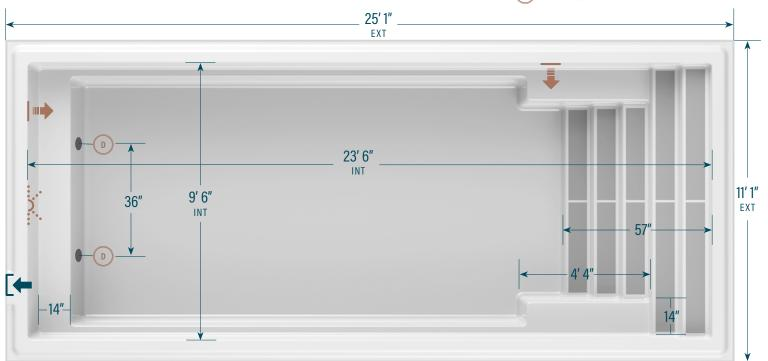
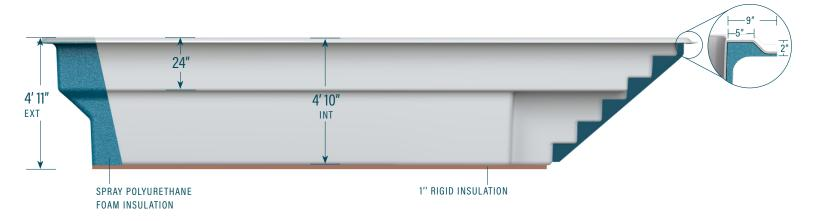
mova

CONTEMPORARY POOLS

11' x 25'

CAPACITY
5,931 US gallons
SHELL WEIGHT
1,600 lbs





LEGEND



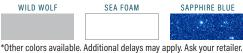
SIDE BOTTOM DRAIN





LED LIGHT

STANDARD COLORS* WILD WOLF SEA FOAM



Positioning of these elements is standard. Modifications can be requested. Ask your retailer.

Mova Pools are supplied with VGBA Compliant Fixtures – The plumbing system must be designed to comply with ANSI/APSP-7 STANDARD FOR SUCTION ENTRAPMENT AVOIDANCE IN POOLS AND SPAS (latest revision). The information in this document is provided for informational purposes only. Consult an authorized dealer and the Mova Pools installation guide for product specifications and installation instructions before purchasing a pool. An installation that does not conform to the instructions may void your warranty.